

5CX200Nd/N COAXIAL TRANSDUCER

KEY FEATURES

- High power handling: 150 / 40 W_{AFS} (LF / HF)
- High sensitivity: 92,5 / 102 dB (LF / HF)
- Low resonant frequency: 75 Hz
- Extended controlled displacement: X_{max} ± 5,7 mm
- Extended mechanical displacement capability:
 X_{damage} ± 19 mm
- Designed with MMSS technology for high control, symmetry and linearity
- Demodulating ring for low harmonic distortion
- CONEX spider for higher resistance and consistency
- Waterproof paper cone with Santoprene[™] surround
- Common neodymium magnetic system for low weight and mounting depth
- Excellent off-axis response
- 70° conical dispersion

TECHNICAL SPECIFICATIONS

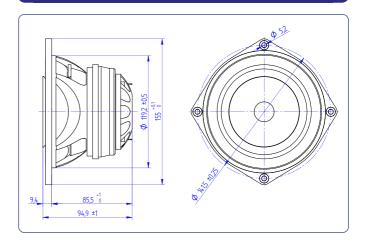
Nominal diameter	125 mm 5 in		
Rated impedance (LF/HF)	8/8Ω		
Minimum impedance (LF/HF)	5,7 / 5,0 Ω		
Power capacity* (LF/HF)	150 / 40 W _{AES}		
Program power (LF/HF)	300 / 80 W		
Sensitivity (LF/HF**)	92,5 dB 1W @ Z _N		
	102 dB 1W @ Z _N		
Frequency range	75 - 20.000 Hz		
Recom. HF crossover	2,5 kHz or higher		
	(12 dB/oct min slope)		
Voice coil diameter (LF/HF)	38,1 mm 1,5 in		
	44,45 mm 1,75 in		
BL factor	7,32 N/A		
Moving mass	0,006 kg		
Voice coil length	14 mm		
Air gap height	6 mm		
X _{damage} (peak to peak)	19 mm		

THIELE-SMALL PARAMETERS***

Resonant frequency, f _s	75 Hz
D.C. Voice coil resistance, R _e	5,2 Ω
Mechanical Quality Factor, Q _{ms}	10,04
Electrical Quality Factor, Q _{es}	0,28
Total Quality Factor, Qts	0,28
Equivalent Air Volume to C _{ms} , V _{as}	9,07 I
Mechanical Compliance, C _{ms}	711 μm / N
Mechanical Resistance, R _{ms}	0,29 kg / s
Efficiency, η ₀	1,3 %
Effective Surface Area, S _d	$0,0095 \text{ m}^2$
Maximum Displacement, X _{max} ****	5,7 mm
Displacement Volume, V _d	48,1 cm ³
Voice Coil Inductance, Le	0,22 mH



DIMENSION DRAWINGS



MOUNTING INFORMATION

1EE mm

Overall diameter	155 mm	6,1 IN
Bolt circle diameter	141,5 mm	5,57 in
Baffle cutout diameter:		
- Front mount	119,2 mm	4,69 in
- Rear mount	127 mm	5 in
Depth	94,9 mm	3,74 in
Volume displaced by driver	0,5 I	$0,02 \text{ ft}^3$
Net weight	1,60 kg	3,53 lb
Shipping weight	1,67 kg	3,68 lb

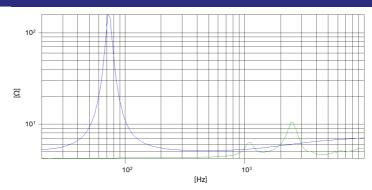
Notes:

- * The power capaticty is determined according to AES2-1984 (r2003) standard. Program power is defined as the transducer's ability to handle normal music program material.
- ** Sensitivity was measured at 1m distance, on axis, with 1W input, averaged in the range 2 7 kHz.
- *** T-S parameters are measured after an exercise period using a preconditioning power test. The measurements are carried out with a velocity-current laser transducer and will reflect the long term parameters (once the loudspeaker has been working for a short period of time).
- **** The X_{max} is calculated as $(L_{VC}$ $H_{ag})/2$ + $(H_{ag}/3,5)$, where L_{VC} is the voice coil length and H_{ag} is the air gap height.

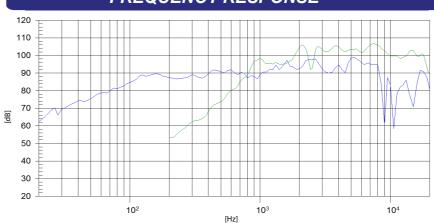


5CX200Nd/N COAXIAL TRANSDUCER

FREE AIR IMPEDANCE CURVE

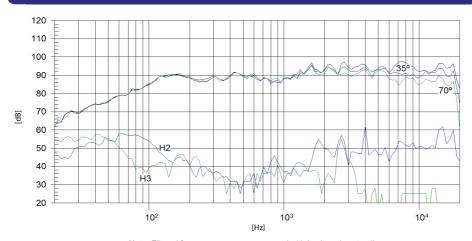


FREQUENCY RESPONSE



Note: On axis frequency response measured with loudspeaker standing on infinite baffle in anechoic chamber, 1W @ 1m

FILTERED AND OFF-AXIS FREQUENCY RESPONSE



Note: Filtered frequency response measured with loudspeaker standing on infinite baffle in anechoic chamber, 1W @ 1m with FD-2CX

beyma //

Polígono Industrial Moncada II • C/. Pont Sec, 1c • 46113 MONCADA - Valencia (Spain)
• Tel.: (34) 96 130 13 75 • Fax: (34) 96 130 15 07 • http://www.beyma.com • E-mail: beyma@beyma.com •